This site is being upgraded. It's an early, in-progress version of an improved ESF Transparency Portal.

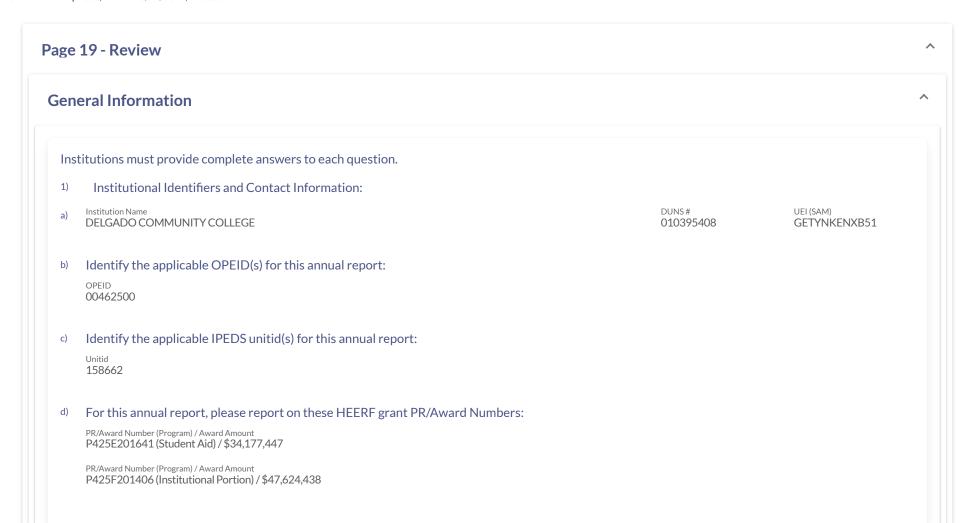
Submitted



ESF / ESF Reporting / HEER - 010395408 - Year Four - Page 19 - Review

# **HEER** Recipient Reporting Data Collection - Year Four

Submitted: Duplessis, Tamika - 6/27/2024, 1:46:03 PM



PR/Award Number (Program) / Award Amount P425L200028 (Minority Serving Institutions) / \$4,459,821

PR/Award Number (Program) / Award Amount

P425T220254 (Supplemental Support under American Rescue Plan) / \$5,101,241

2) Did you expend all of your HEERF I, II, & III funds available prior to the end of the reporting period, making this your final annual report?



If your institution did not expend all available HEERF grant funds by the end of the reporting period, and will not have any HEERF expenditures to report after the current reporting period (including, for example, because funds have expired), please respond "YES" indicating that this will be your final annual report.

Websites

^

- 3) Reporting on institution websites:
- a) HEERF quarterly reporting webpage URL:

Quarterly Reporting URL https://www.dcc.edu/delgado-cares/default.aspx

b) Student and Institutional Portion Reporting: Provide all active website URLs posted by your campus, or by the institution on behalf of your campus(es), as required by the public posting requirement from the May 13, 2021 notice in the Federal Register<sup>2</sup> for the student and institutional portion including any active URLs that provide archived information.<sup>3</sup>

Student and Institutional Portion URL https://www.dcc.edu/delgado-cares/default.aspx

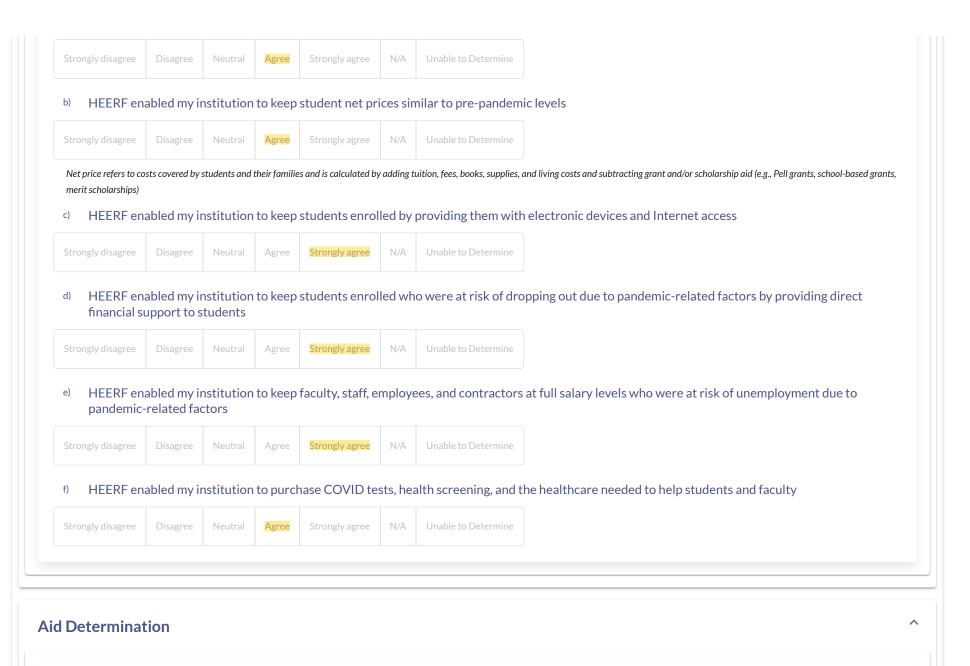
<sup>2</sup>See https://www.federalregister.gov/d/2021-10196

<sup>3</sup>Include active landing/portal page(s) for quarterly reporting webpage(s). In addition, report any active quarterly reporting webpage(s) not referenced or linked from landing or portal pages including those that were published prior to quarterly reporting guidance (https://www2.ed.gov/about/offices/list/ope/heerfquarterlyreport2022.pdf)

**How Aid Helped** 

\_

- 4) How has HEERF helped your institution and your students?
- a) HEERF enabled my institution to continue offering planned programs (i.e., programs of study listed in our course catalog) that were at risk of discontinuation due to pandemic-related factors

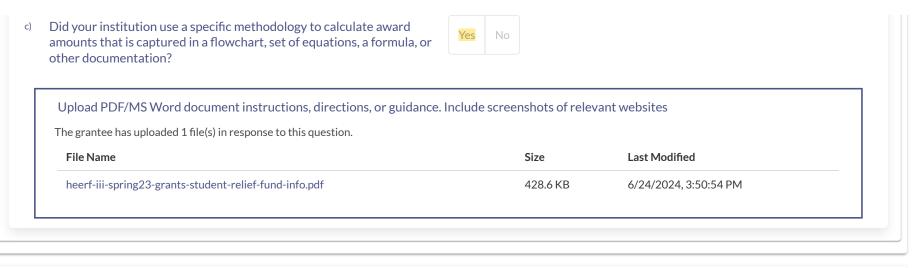


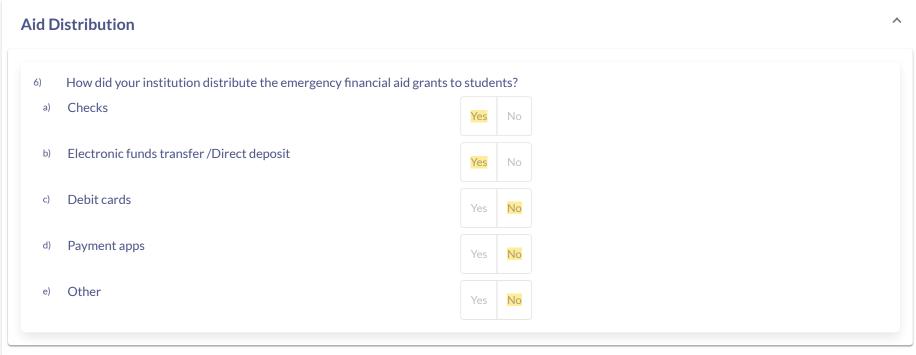


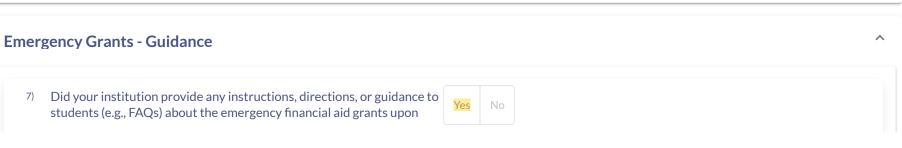
a) Did you ask students to apply for funds?



	you use that application to determine the amount of a student's ergency financial aid grant?	Yes	No
did no	t come from a HEERF-specific application form) in determining	Yes	No
i) V	Which of these student factors did you prioritize in the grant determ	ninatio	n proc
		Yes	No
2) L	Location (i.e., branch campus)	Yes	No
3) F	Pell Grant eligibility	Yes	No
4) F	FAFSA data elements	Yes	No
a)	Which FAFSA data elements did you use?		
i)	FAFSA Family Income	Yes	No
ii	Estimated Family Contribution	Yes	No
ii	ii) Independent/Dependent status	Yes	No
5) (	On-campus/distance education status	Yes	No
6) (	On-campus/off-campus living arrangements	Yes	No
7) /	Academic level	Yes	No
8) (	Other	Yes	No
	emed Did you did not the and i) \ \ \ \ \ \ \ \ \ \ \ \ \ \ \ \ \ \	emergency financial aid grant?  Did you use any institutional administrative data (pre-existing data that did not come from a HEERF-specific application form) in determining the amount of funds awarded to students?  Which of these student factors did you prioritize in the grant determ 1 Enrollment intensity (i.e., full-time/part-time status, number of credits the student is taking, etc.)  Location (i.e., branch campus)  Pell Grant eligibility  FAFSA data elements  Which FAFSA data elements did you use?  FAFSA Family Income  ii) Estimated Family Contribution  iii) Independent/Dependent status  On-campus/distance education status  On-campus/off-campus living arrangements  Academic level	emergency financial aid grant?  Did you use any institutional administrative data (pre-existing data that did not come from a HEERF-specific application form) in determining the amount of funds awarded to students?  Which of these student factors did you prioritize in the grant determination  Enrollment intensity (i.e., full-time/part-time status, number of credits the student is taking, etc.)  Location (i.e., branch campus)  Pell Grant eligibility  FAFSA data elements  Which FAFSA data elements did you use?  FAFSA Family Income  FAFSA Family Income  ii) Estimated Family Contribution  FSS STATES AND STATES AN







#### disbursement?

#### Upload PDF/MS Word document instructions, directions, or guidance. Include screenshots of relevant websites

The grantee has uploaded 1 file(s) in response to this question.

File Name	Size	Last Modified
heerf-iii-spring23-grants-student-relief-fund-info.pdf	428.6 KB	6/24/2024, 3:51:46 PM

### **Emergency Grants - Counts, Student, and Institution Funds**

- ^
- What percentage of students received emergency grants and how much did students receive in emergency grants by fund type and student type?

  Note: Institutions must provide complete answers to each question.
- a) Complete the following table:

When IPEDS definitions apply (categories labeled with "(IPEDS categories)" in the form), use the same category for each student that is used to report to IPEDS. For the second and third annual HEERF reports (reporting on calendar years 2021 and 2022 in early 2022 and early 2023 respectively), if a student is not reported to IPEDS, for example because they are not enrolled for credit in courses that could lead to an award, then report that student under "Students not categorized in IPEDS." In the fourth, and fifth annual HEERF reports "Students not categorized in IPEDS" will no longer be an option in the form and institutions will need to track all of their students (regardless of if they would be included in IPEDS enrollment counts) and categorize them using the IPEDS classification methodology

**Emergency Financial Aid Grants Awarded to Students**: Report only disbursements related to Emergency Financial Aid Grants including using those grants to satisfy outstanding accounts. Any disbursements unrelated to Emergency Financial Aid Grants should not be included in the reported expenditures

	Undergraduate <sub>6</sub> full-time <sub>8</sub> Pell grant recipients <sub>9</sub>	Undergraduate <sub>6</sub> full-time <sub>8</sub> Non- Pell grant recipients <sub>10</sub>	Undergraduate <sub>6</sub> part-time Pell grant recipients	Undergraduate <sub>6</sub> part-time Non- Pell grant recipients	Graduate full-time recipients	Graduate part-time recipients	Other <sub>7</sub>	Total
Number of Students How many students were enrolled? (unduplicated count for the reporting period)	Number	Number	Number	Number	Number	Number	Number	Total
	4,391	1,820	5,995	5,522	O	O	0	17,728
Number of HEERF Student Recipients – Emergency Grants to Students (unduplicated) How many students received HEERF emergency financial aid	Number	Number	Number	Number	Number	Number	Number	Total
	2,673	965	3,795	2,089	0	0	0	9,522

	Undergraduate <sub>6</sub> full-time <sub>8</sub> Pell grant recipients <sub>9</sub>	Undergraduate <sub>6</sub> full-time <sub>8</sub> Non- Pell grant recipients <sub>10</sub>	Undergraduate <sub>6</sub> part-time Pell grant recipients	Undergraduate <sub>6</sub> part-time Non- Pell grant recipients	Graduate full-time recipients	Graduate part-time recipients	Other <sub>7</sub>	Total
grants? (unduplicated across all HEERF sections)								
HEERF (a)(1) Student Aid Portion Amount Disbursed What was the amount disbursed directly to students as Emergency Financial Aid Grants?	Amount \$ 132,739.48	Amount \$40,621.94	Amount \$0.00	Amount \$ 0.00	Amount \$ 0.00	Amount \$ 0.00	Amount \$0.00	Total \$173,361.42
HEERF (a)(1) Student Aid Portion Amount Disbursed What was the amount of Emergency Financial Aid Grants applied to satisfy student's outstanding account balance upon receiving affirmative written consent from students to do so? If funds were not used for this purpose, report \$0. Include only amounts that benefited students who directly received Emergency Financial Aid Grants.	Amount \$0.00	Amount \$ 0.00	Amount \$0.00	Amount \$0.00	Amount \$ 0.00	Amount \$ 0.00	Amount \$ 0.00	Total \$0.00
HEERF (a)(1) Institutional Portion Amount Disbursed What was the amount disbursed directly to students as Emergency Financial Aid Grants?	Amount \$ 0.00	Amount \$0.00	Amount \$ 0.00	Amount \$ 0.00	Amount \$ 0.00	Amount \$ 0.00	Amount \$ 0.00	Total \$0.00
HEERF (a)(1) Institutional Portion Amount Disbursed What was the amount of Emergency Financial Aid Grants applied to satisfy	Amount \$ 0.00	Amount \$0.00	Amount \$ 0.00	Amount \$ 0.00	Amount \$ 0.00	Amount \$ 0.00	Amount \$0.00	Total \$0.00

	Undergraduate <sub>6</sub> full-time <sub>8</sub> Pell grant recipients <sub>9</sub>	Undergraduate <sub>6</sub> full-time <sub>8</sub> Non- Pell grant recipients <sub>10</sub>	Undergraduate <sub>6</sub> part-time Pell grant recipients	Undergraduate <sub>6</sub> part-time Non- Pell grant recipients	Graduate full-time recipients	Graduate part-time recipients	Other <sub>7</sub>	Total
student's outstanding								
account balances upon								
receiving affirmative								
written consent from								
students to do so? If funds								
were not used for this								
purpose, report \$0. Include								
only amounts that								
benefited students who								
directly received								
Emergency Financial Aid								
Grants.								
If funds were used to discharge								
account balances as lost revenue using								
institutional funds without affirmative								
written consent, do not report here,								
report in 9b as unpaid student								
accounts receivable or other student								
account debts.								

 $<sup>^6\</sup>mbox{For students}$  in both undergraduate and graduate categories, classify as a graduate student.

## Emergency Grants - (a)(2), (a)(3), and (a)(4) Funds

- What percentage of students received emergency grants and how much did students receive in emergency grants by fund type and student type?

  Note: Institutions must provide complete answers to each question.
- a) Complete the following table:
  When IPEDS definitions apply (categories labeled with "(IPEDS categories)" in the form), use the same category for each student that is used to report to IPEDS. For the second and third annual HEERF reports
  (reporting on calendar years 2021 and 2022 in early 2022 and early 2023 respectively), if a student is not reported to IPEDS, for example because they are not enrolled for credit in courses that could lead to an

 $<sup>^{7}</sup>$ Students that are not considered undergraduate or graduate students, for example, non-credit students.

 $<sup>^8 \</sup>mbox{For students}$  who had multiple enrollment intensities, classify as full-time.

<sup>&</sup>lt;sup>9</sup>Designate the student as a Pell grant recipient if the student was a Pell grant recipient at any time within the applicable reporting period.

<sup>&</sup>lt;sup>10</sup>Includes non-FAFSA filers.

award, then report that student under "Students not categorized in IPEDS." In the fourth, and fifth annual HEERF reports "Students not categorized in IPEDS" will no longer be an option in the form and institutions will need to track all of their students (regardless of if they would be included in IPEDS enrollment counts) and categorize them using the IPEDS classification methodology

Emergency Financial Aid Grants Awarded to Students: Report only disbursements related to Emergency Financial Aid Grants including using those grants to satisfy outstanding

accounts. Any disbursements unrelated to Emergency Financial Aid Grants should not be included in the reported expenditures

·								
	Undergraduate <sub>6</sub> full-time <sub>8</sub> Pell grant recipients <sub>9</sub>	Undergraduate <sub>6</sub> full-time <sub>8</sub> Non- Pell grant recipients <sub>10</sub>	Undergraduate <sub>6</sub> part-time Pell grant recipients	Undergraduate <sub>6</sub> part-time Non- Pell grant recipients	Graduate full-time recipients	Graduate part-time recipients	Other <sub>7</sub>	Total
HEERF (a)(2) Amount Disbursed (HBCUs, TCCUs, MSIs, and SIP) What was the amount disbursed directly to students as Emergency Financial Aid Grants? If funds were not used for this purpose, report \$0.	Amount \$ 0.00	Amount \$ 0.00	Amount \$ 0.00	Amount \$ 0.00	Amount \$ 0.00	Amount \$ 0.00	Amount \$0.00	Total \$0.00
HEERF (a)(2) Amount Disbursed (HBCUs, TCCUs, MSIs, and SIP) What was the amount of Emergency Financial Aid Grants applied to satisfy student's outstanding account balances upon receiving affirmative written consent from students to do so? If funds were not used for this purpose, report \$0. Include only amounts that benefited students who directly received Emergency Financial Aid Grants.  If funds were used to discharge account balances as lost revenue using institutional funds without affirmative written consent, do not report here, report in 9b as unpaid student accounts receivable or other student account debts.	Amount \$0.00	Amount \$ 0.00	Amount \$ 0.00	Amount \$ 0.00	Amount \$ 0.00	Amount \$ 0.00	Amount \$ 0.00	Total \$0.00
HEERF (a)(3) Amount Disbursed (FIPSE,SAIHE, & SSARP) <sup>13</sup> What was the amount disbursed directly to students	Amount \$631,925.63	Amount \$ 235,435.61	Amount \$ 1,085,635.65	Amount \$ 597,600.23	Amount \$ 0.00	Amount \$0.00	Amount \$ 0.00	Total \$2,550,597.12

	Undergraduate <sub>6</sub> full-time <sub>8</sub> Pell grant recipients <sub>9</sub>	Undergraduate <sub>6</sub> full-time <sub>8</sub> Non- Pell grant recipients <sub>10</sub>	Undergraduate <sub>6</sub> part-time Pell grant recipients	Undergraduate <sub>6</sub> part-time Non- Pell grant recipients	Graduate full-time recipients	Graduate part-time recipients	Other <sub>7</sub>	Total
as Emergency Financial Aid Grants? If funds were not used for this purpose, report \$0.								
HEERF (a)(3) Amount Disbursed (FIPSE,SAIHE, & SSARP) <sup>13</sup> What was the amount of Emergency Financial Aid Grants applied to satisfy student's outstanding account balances upon receiving affirmative written consent from students to do so? If funds were not used for this purpose, report \$0. Include only amounts that benefited students who directly received Emergency Financial Aid Grants. If funds were used to discharge account balances as lost revenue using institutional funds without affirmative written consent, do not report here, report in 9b as unpaid student accounts receivable or other student account debts.	Amount \$0.00	Amount \$0.00	Amount \$0.00	Amount \$ 0.00	Amount \$ 0.00	Amount \$0.00	Amount \$ 0.00	Total \$0.00

 $<sup>^6\</sup>mathrm{For}$  students in both undergraduate and graduate categories, classify as a graduate student.

 $<sup>^{7}</sup> Students\ that\ are\ not\ considered\ undergraduate\ or\ graduate\ students, for\ example,\ non-credit\ students.$ 

 $<sup>^8\</sup>mbox{For students}$  who had multiple enrollment intensities, classify as full-time.

<sup>&</sup>lt;sup>9</sup>Designate the student as a Pell grant recipient if the student was a Pell grant recipient at any time within the applicable reporting period.

<sup>&</sup>lt;sup>10</sup>Includes non-FAFSA filers.

 $<sup>^{13}</sup>$ Do NOT include funds from the Institutional Resilience and Expanded Postsecondary Opportunity (IREPO) funds as part of this annual performance report.

- What percentage of students received emergency grants and how much did students receive in emergency grants by fund type and student type?

  Note: Institutions must provide complete answers to each question.
- a) Complete the following table:

When IPEDS definitions apply (categories labeled with "(IPEDS categories)" in the form), use the same category for each student that is used to report to IPEDS. For the second and third annual HEERF reports (reporting on calendar years 2021 and 2022 in early 2022 and early 2023 respectively), if a student is not reported to IPEDS, for example because they are not enrolled for credit in courses that could lead to an award, then report that student under "Students not categorized in IPEDS." In the third, fourth, and fifth annual HEERF reports "Students not categorized in IPEDS" will no longer be an option in the form and institutions will need to track all of their students (regardless of if they would be included in IPEDS enrollment counts) and categorize them using the IPEDS classification methodology

**Emergency Financial Aid Grants Awarded to Students**: Report only disbursements related to Emergency Financial Aid Grants including using those grants to satisfy outstanding accounts. Any disbursements unrelated to Emergency Financial Aid Grants should not be included in the reported expenditures

	Undergraduate <sub>6</sub> full-time <sub>8</sub> Pell grant recipients <sub>9</sub>	Undergraduate <sub>6</sub> full-time <sub>8</sub> Non- Pell grant recipients <sub>10</sub>	Undergraduate <sub>6</sub> part-time Pell grant recipients	Undergraduate <sub>6</sub> part-time Non- Pell grant recipients	Graduate full-time recipients	Graduate part-time recipients	Other <sub>7</sub>	Total
Minimum and maximum award Minimum (non-zero amount) combined (combined across HEERF funds) amount awarded to any one student who received any HEERF funds.	Amount \$ 286.07	Amount \$ 286.07	Amount \$ 286.07	Amount \$ 286.07	Amount \$ 0.00	Amount \$ 0.00	Amount \$ 0.00	Overall Minimum \$286.07
Minimum and maximum award Maximum combined (combined across HEERF funds) amount awarded to any one student who received any HEERF funds.	Amount \$ 286.07	Amount \$ 286.07	Amount \$ 286.07	Amount \$ 286.07	Amount \$ 0.00	Amount \$ 0.00	Amount \$ 0.00	Overall Maximum \$286.07
HEERF Amount of Grants Disbursed What was the amount of grants disbursed to students through all HEERF funds?	Amount \$764,665.11	Amount \$276.057.55	Amount \$1,085,635.65	Amount \$597.600.23	Amount \$0.00	Amount \$0.00	Amount \$0.00	Total \$2,723,958.54
Average HEERF Amount Awarded Among students who received HEERF emergency financial aid grants, what	Amount \$286.07	Amount \$286.07	Amount \$286.07	Amount \$286.07	Amount	Amount	Amount	Total \$286.07

	Undergraduate <sub>6</sub> full-time <sub>8</sub> Pell grant recipients <sub>9</sub>	Undergraduate <sub>6</sub> full-time <sub>8</sub> Non- Pell grant recipients <sub>10</sub>	Undergraduate <sub>6</sub> part-time Pell grant recipients	Undergraduate <sub>6</sub> part-time Non- Pell grant recipients	Graduate full-time recipients	Graduate part-time recipients	Other <sub>7</sub>	Total
was the average award amount per student?								

<sup>&</sup>lt;sup>6</sup>For students in both undergraduate and graduate categories, classify as a graduate student.

### **Emergency Grants - Title IV**

- What percentage of students received emergency grants and how much did students receive in emergency grants by fund type and student type?

  Note: Institutions must provide complete answers to each question.
- b) Among the students enrolled in your institution, how many were NOT Title IV eligible throughout their enrollment during the reporting period?

  Enrolled Students Not Eligible
  4.390

Based on the Department's Final Regulations issued on May 14, 2021 (86 FR 26608, available at https://www.federalregister.gov/d/2021-10190), students are not required to be eligible for Title IV student financial aid in order to receive HEERF emergency financial aid grants. Title IV eligibility for this question is based on the number of students for whom the institution has received an Institutional Student Information Record (ISIR) plus the number of students who completed any alternative form developed by the institution. In reporting these data, students should be classified as Title IV eligible if they were determined to be Title IV eligible at any point during the reporting period.

- i) The percentage of students enrolled in your institution who were NOT Title IV eligible throughout their enrollment during the reporting period is Percentage of Enrolled Students Not Eligible 24.76%
- c) Among students who received emergency financial aid grants, how many were NOT Title IV eligible throughout their enrollment during the reporting period?

Students Not Eligible Who Received Grants 3.054

i) The percentage of students who received emergency financial aid grants who were not Title IV eligible throughout their enrollment during the reporting period is

<sup>&</sup>lt;sup>7</sup>Students that are not considered undergraduate or graduate students, for example, non-credit students.

<sup>&</sup>lt;sup>8</sup>For students who had multiple enrollment intensities, classify as full-time.

<sup>&</sup>lt;sup>9</sup>Designate the student as a Pell grant recipient if the student was a Pell grant recipient at any time within the applicable reporting period.

<sup>&</sup>lt;sup>10</sup>Includes non-FAFSA filers.

# **Emergency Grants - Race/Ethnicity**

- What percentage of students received emergency grants and how much did students receive in emergency grants by fund type and student type?

  Note: Institutions must provide complete answers to each question.
- d) What number of students were enrolled, what number received emergency grants, and how much grant aid did the students receive by IPEDS race/ethnicity categories?

Race/Ethnicity (IPEDS categories)	Enrolled student count (unduplicated)	Number of students who received at least one Emergency Financial Aid Grant (unduplicated)	What was the total amount of Emergency Financial Aid Grants disbursed to students through all HEERF funds?	Average HEERF Amount Awarded
American Indian or Alaska Native	Count	Number	Amount	Amount
	74	40	\$ 11,442.80	\$286.07
Asian	Count	Number	Amount	Amount
	416	235	\$ 67,226.45	\$286.07
Black or African American	Count 9,003	Number 4,825	Amount \$ 1,380,287.75	Amount \$286.07
Hispanic/Latino	Count 2,126	Number 1,071	Amount \$ 306,380.97	Amount \$286.07
Native Hawaiian or Other Pacific	Count	Number	Amount	Amount
Islander	73	61	\$ 17,450.27	\$286.07
White	Count	Number	Amount	Amount
	4,995	2,750	\$786,692.50	\$286.07
Two or more races	Count	Number	Amount	Amount
	578	294	\$84,104.58	\$286.07

d) What number of students were enrolled, what number received emergency grants, and how much grant aid did the students receive by IPEDS race/ethnicity categories?

Race/Ethnicity (IPEDS categories)	Enrolled student count (unduplicated)	Number of students who received at least one Emergency Financial Aid Grant (unduplicated)	What was the total amount of Emergency Financial Aid Grants disbursed to students through all HEERF funds?	Average HEERF Amount Awarded	
Race/ethnicity unknown	Count	Number	Amount	Amount	
	158	67	\$ 19,166.69	\$286.07	
Nonresident alien	Count	Number	Amount	Amount	
	305	179	\$ 51,206.53	\$286.07	
Students not categorized in IPEDS	Count O	Number O	Amount \$ 0.00	Amount	

### **Emergency Grants - Gender and Age**

What percentage of students received emergency grants and how much did students receive in emergency grants by fund type and student type?

Note: Institutions must provide complete answers to each question.

^

e) What number of students were enrolled, what number received emergency grants, and how much grant aid did the students receive by IPEDS gender categories?

Gender/Age (IPEDS categories)	Enrolled student count (unduplicated)	Number of students who received at least one Emergency Financial Aid Grant (unduplicated)	What was the total amount of grants disbursed to students through all HEERF funds?	Average HEERF Amount Awarded	
Men	Count 5,463	Number 2,662	Amount \$761,518.34	Amount \$286.07	
Women	Count 12,265	Number 6,860	Amount \$ 1,962,440.20	Amount \$286.07	

e) What number of students were enrolled, what number received emergency grants, and how much grant aid did the students receive by IPEDS gender categories?

Gender/Age (IPEDS categories)	Enrolled student count (unduplicated)	Number of students who received at least one Emergency Financial Aid Grant (unduplicated)	What was the total amount of grants disbursed to students through all HEERF funds?	Average HEERF Amount Awarded
Students not categorized in IPEDS	Count 0	Number O	Amount \$ 0.00	Amount

f) What number of students were enrolled, what number received emergency grants and how much grant aid did the students receive by IPEDS age categories?

Institutions should follow IPEDS Fall enrollment guidelines (https://nces.ed.gov/ipeds/use-the-data/survey-components/8/fall-enrollment) for when to capture a student's age. For example, institutions operating on a traditional academic year calendar (semester, trimester, quarter, or 4-1-4) report Fall enrollment as of the institution's official fall reporting date or October 15. Institutions operating on a calendar that differs by program or that enrolls students on a continuous basis (referred to as program reporters) report Fall enrollment as students enrolled any time during the period August 1 and October 31.

Ages 25 and older	Count	Number	Amount	Amount
	9,583	5,812	\$ 1,662,638.84	\$286.07
Ages 24 and younger	Count	Number	Amount	Amount
	8,145	3,710	\$ 1,061,319.70	\$286.07
Age not available in administrative records (e.g., IPEDS, FAFSA, etc.)	Count O	Number O	Amount \$ 0.00	∆mount

### **Institutional Expenditures**

9) Institutional expenditures

a) Provide the total amount of HEERF funds expended during the reporting period on each of the following categories:

Providing additional Emergency Financial Aid Grants to students.

cover student outstanding account balance	s for costs such as debt forgiveness, room, board, tuiti
Amount in (a)(2) dollars, if applicable $\$0.00$	Amount in (a)(3) dollars, if applicable $\$0.00$
inistrative costs charged on the grants.	
Amount in (a)(2) dollars, if applicable $$0.00$	Amount in (a)(3) dollars, if applicable \$ 0.00
technology hardware to students, such as la	aptops or tablets, or covering the added cost of
Amount in (a)(2) dollars, if applicable $$0.00$	Amount in (a)(3) dollars, if applicable $\$ 0.00$
i-sneed internet to students or faculty to trai	nsition to an online environment
Amount in (a)(2) dollars, if applicable \$ 0.00	Amount in (a)(3) dollars, if applicable \$ 0.00
i	Amount in (a)(2) dollars, if applicable \$0.00  inistrative costs charged on the grants.  Amount in (a)(2) dollars, if applicable \$0.00  I technology hardware to students, such as lated Amount in (a)(2) dollars, if applicable \$0.00  I-speed internet to students or faculty to train Amount in (a)(2) dollars, if applicable

Subsidizing off-campus housing costs due to dormitory closures or decisions to limit housing to one student per room; subsidizing housing costs to reduce housing density; paying for hotels or other off-campus housing for students who need to be isolated; paying travel expenses for students who need to leave campus early due to coronavirus infections or campus interruptions.

Amount in (a)(1) institutional dollars $$0.00$	Amount in (a)(2) dollars, if applicable \$ 0.00	Amount in (a)(3) dollars, if applicable \$ 0.00	
Explanatory Notes			
na			//
Subsidizing food service to reduce d accommodate social distancing.	ensity in eating facilities, to provide pre-package	ed meals, or to add hours to food service operations	s to
Amount in (a)(1) institutional dollars $$0.00$	Amount in (a)(2) dollars, if applicable $$0.00$	Amount in (a)(3) dollars, if applicable $$0.00$	
Explanatory Notes			
na			
			//_
Costs related to operating additional campus hours of operations.	al class sections to enable social distancing, such	as those for hiring more instructors and increasing	
Amount in (a)(1) institutional dollars $\$ 0.00$	Amount in (a)(2) dollars, if applicable $$0.00$	Amount in (a)(3) dollars, if applicable $$0.00$	
Explanatory Notes			
na			
			/1

#### Construction, Renovation, and Real Property Projects.

The Consolidated Appropriations Act, 2022 (P.L. 117-103), signed into law by President Biden on March 15, 2022, expanded the allowable uses of funds for IHEs that received funds under the HEERF (a) (2) programs (ALN 84.425J; T84.425K; 84.425L; 84.425M). Specifically, IHEs that received HEERF (a)(2) grant funds now may expend them on the acquisition of real property, renovations, or construction related to preventing, preparing for, and responding to the coronavirus. Before commencing any renovations, construction, or real property projects supported by HEERF (a)(2) grant funds, grantees must receive approval for the project from the Department.

Include in explanatory notes, title(s) of construction, renovation, and real property projects.

Amount in (a)(2) dollars, if applicable \$0.00

	ent or supplies during a single class period and to	provide time for disinfection between uses.
nount in (a)(1) institutional dollars 53,404.20	Amount in (a)(2) dollars, if applicable $$0.00$	Amount in (a)(3) dollars, if applicable $$0.00$
Explanatory Notes \$53,450 - 45.80 credit which should be	e applied to purchasing F/S training in online instruction.	
urchasing faculty and staff training egular job responsibilities.	g in online instruction; or paying additional funds	to staff who are providing training in addition to thei
mount in (a)(1) institutional dollars 0.00	Amount in (a)(2) dollars, if applicable $$0.00$	Amount in (a)(3) dollars, if applicable $$0.00$
Explanatory Notes na		
urchasing, leasing, or renting addit pen networks to parking lots or pu		learning, or upgrading campus wi-fi access or extendi
nount in (a)(1) institutional dollars 1,098,947.55	Amount in (a)(2) dollars, if applicable $$0.00$	Amount in (a)(3) dollars, if applicable \$834,085.23

Implementing evidence-based practices to monitor and suppress coronavirus in accordance with public health guidelines.

Include campus safety and operations activities here. To the extent that campus safety and operations were not evidence-based, describe those activities in the explanatory notes field.

Amount in (a)(1) institutional dollars \$884,188.57

Amount in (a)(2) dollars, if applicable \$0.00

Amount in (a)(3) dollars, if applicable \$2,579.60

Explanatory Notes na		
		<i>"</i>
	ncial aid applicants about the opportunity to rece or independent student, or other circumstances,	eive a financial aid adjustment due to the recent , described in section 479A of the Higher Education Act of
Amount in (a)(1) institutional dollars $0.00$	Amount in (a)(2) dollars, if applicable $$0.00$	Amount in (a)(3) dollars, if applicable $$0.00$
Explanatory Notes		
na		
		11
Replacing lost revenue from all sour		
Please see the Department's HEERF Lost Revenue I	FAQs (March 19, 2021) for more information regarding what may be	appropriately included in an estimate of lost revenue.
Amount in (a)(1) institutional dollars \$ 2,698,834.82	Amount in (a)(2) dollars, if applicable $$2,624,249.40$	Amount in (a)(3) dollars, if applicable $$1,550,621.00$
Explanatory Notes		
na		
		//
Other Uses of (a)(1) Institutional Po	ortion funds.	
Amount in (a)(1) institutional dollars		
\$0.00		
Explanatory Notes		
na		
		11
Other uses of (a)(2) or (a)(3) funds, i	f applicable.	
	Amount in (a)(2) dollars, if applicable $$0.00$	Amount in (a)(3) dollars, if applicable \$0.00
Explanatory Notes  na		

### Annual Institutional Expenditures for each Program

Amount in (a)(1) institutional dollars \$4.753.479.99

Amount in (a)(2) dollars, if applicable \$2.624.249.40

Amount in (a)(3) dollars, if applicable \$4.937.882.95

#### **Total of Institutional Annual Expenditures**

Amount in all institutional dollars \$12,315,612.34

**Lost Revenue** 

\_

b) Estimate how much of the lost revenue reported above came from revenue lost from each of the following sources:

These categories are the categories described in Question 3 of the HEERF Lost Revenue FAQs (March 19, 2021, available at https://www2.ed.gov/about/offices/list/ope/heerflostrevenuefaqs.pdf).

**Academic Resources** 

Estimated Amount \$ 6,873,705.22

Unpaid student accounts receivable or other student account debts (including tuition, fees, and institutional charges)

Estimated Amount \$ 0.00

Room and board

Estimated Amount \$ 0.00

Enrollment declines, including reduced tuition, fees, and institutional

charges

Estimated Amount \$ 0.00

Supported research

Estimated Amount \$ 0.00

Summer terms and camps

Estimated Amount \$ 0.00

Auxiliary services sources

Estimated Amount \$ 0.00

Cancelled ancillary events

Estimated Amount \$ 0.00

Disruption of food service

Estimated Amount \$ 0.00

Dormitory services  Estimated Amount \$ 0.00	Childcare services  Estimated Amount \$ 0.00	Use of facilities or venues, including external events such as weddings, receptions, or conferences (other than facilities associated with sectarian instruction or religious worship)  Estimated Amount \$0.00	Bookstore revenue  Estimated Amount \$ 0.00
Parking revenue	Lease revenue	Royalties	Other operating revenue
Estimated Amount \$ 0.00	Estimated Amount \$ 0.00	Estimated Amount \$ 0.00	Estimated Amount \$ 0.00
Total (a)(1) lost revenue funds	Total (a)(2) lost revenue funds	Total (a)(3) lost revenue funds	TOTAL LOST REVENUE HEERF
\$ 2,698,834.82	\$ 2,624,249.40	\$ 1,550,621.00	\$6,873,705.22
			Estimated amounts need to sum to amounts reported in 9a
c) Briefly describe the "other oper  Brief description  na	rating revenue" reported above:		//-
Enrollment - Academic			^

Provide the unduplicated count of students who were enrolled at least once as a degree/certificate seeking student within the reporting period and their enrollment status at the end reporting period. The three statuses (completed, withdrawn, and still enrolled) need to add up to the total number of students enrolled.

Enrollment status for all degree/certificate-seeking students for the current reporting period

# a) Complete the following table for the applicable reporting period

	Number of degree/certificate seeking students	Number of degree/certificate seeking students who completed a program at your institution during the reporting period	Number of degree/certificate seeking students who did not complete during the reporting period but were still enrolled at your institution (i.e., last enrollment record at the end of the reporting period is not a withdraw record)	Number of degree/certificate seeking students who did not complete and withdrew from your institution (i.e., no completion record during the reporting period and the last enrollment record at the end of the reporting period is a withdraw record)
Academic level UNDERGRADUATE STUDENTS For students in both undergraduate and graduate categories, classify as a graduate student	Number	Number	Number	Number
	17,728	2,467	12,729	2,532
Academic level GRADUATE STUDENTS For students in both undergraduate and graduate categories, classify as a graduate student	Number	Number	Number	Number
	O	O	O	O
Pell grant status (undergraduates only) PELL GRANT RECIPIENTS Designate the student as a Pell grant recipient if the student was a Pell grant recipient at any time within the applicable reporting period	Number	Number	Number	Number
	10,386	1,437	7,403	1,546
Pell grant status (undergraduates only) NON-PELL GRANT RECIPIENTS Designate the student as a Pell grant recipient if the student was a Pell grant recipient at any time within the applicable reporting period	Number	Number	Number	Number
	7,342	1,030	5,326	986
Enrollment intensity PART-TIME For students who had multiple enrollment intensities, classify as full-time	Number	Number	Number	Number
	11,517	1,376	8,121	2,020

Enrollment intensity FULL-TIME	Number 6,211	Number 1,091	Number 4,608	Number 512	
For students who had multiple enrollment intensities, classify as full-time					

### **Enrollment - Race**

Provide the unduplicated count of students who were enrolled at least once as a degree/certificate seeking student within the reporting period and their enrollment status at the end reporting period. The three statuses (completed, withdrawn, and still enrolled) need to add up to the total number of students enrolled.

# Enrollment status for all degree/certificate-seeking students for the current reporting period

Complete the following table for the applicable reporting period

	Number of degree/certificate seeking students	Number of degree/certificate seeking students who completed a program at your institution during the reporting period	Number of degree/certificate seeking students who did not complete during the reporting period but were still enrolled at your institution (i.e., last enrollment record at the end of the reporting period is not a withdraw record)	Number of degree/certificate seeking students who did not complete and withdrew from your institution (i.e., no completion record during the reporting period and the last enrollment record at the end of the reporting period is a withdraw record)
Race/ethnicity (IPEDS categories) AMERICAN INDIAN OR ALASKA NATIVE	Number	Number	Number	Number
	74	10	53	11
Race/ethnicity (IPEDS categories) ASIAN	Number	Number	Number	Number
	416	88	294	34

Race/ethnicity (IPEDS categories) BLACK OR AFRICAN AMERICAN	Number	Number	Number	Number
	9,003	995	6,528	1,480
Race/ethnicity (IPEDS categories) HISPANIC/LATINO	Number	Number	Number	Number
	2,126	275	1,617	234
Race/ethnicity (IPEDS categories) NATIVE HAWAIIAN OR OTHER PACIFIC ISLANDER	Number	Number	Number	Number
	73	17	44	12
Race/ethnicity (IPEDS categories) WHITE	Number	Number	Number	Number
	4,995	938	3,425	632
Race/ethnicity (IPEDS categories) TWO OR MORE RACES	Number	Number	Number	Number
	578	77	429	72
Race/ethnicity (IPEDS categories) RACE/ETHNICITY UNKNOWN	Number	Number	Number	Number
	158	20	110	28
Race/ethnicity (IPEDS categories) NONRESIDENT ALIEN	Number	Number	Number	Number
	305	47	229	29

# **Enrollment - Gender/Age**

Provide the unduplicated count of students who were enrolled at least once as a degree/certificate seeking student within the reporting period and their enrollment status at the end reporting period. The three statuses (completed, withdrawn, and still enrolled) need to add up to the total number of students enrolled.

Enrollment status for all degree/certificate-seeking students for the current reporting period

# a) Complete the following table for the applicable reporting period

	Number of degree/certificate seeking students	Number of degree/certificate seeking students who completed a program at your institution during the reporting period	Number of degree/certificate seeking students who did not complete during the reporting period but were still enrolled at your institution (i.e., last enrollment record at the end of the reporting period is not a withdraw record)	Number of degree/certificate seeking students who did not complete and withdrew from your institution (i.e., no completion record during the reporting period and the last enrollment record at the end of the reporting period is a withdraw record)
Gender (IPEDS categories) WOMEN	Number	Number	Number	Number
	12,265	1,713	8,835	1,717
Gender (IPEDS categories) MEN	Number	Number	Number	Number
	5,463	754	3,894	815
Age (IPEDS categories) AGES 25 AND OLDER	Number	Number	Number	Number
	9,583	1,548	6,439	1,596
Age (IPEDS categories) AGES 24 AND YOUNGER	Number	Number	Number	Number
	8,145	919	6,290	936
Age (IPEDS categories) AGE NOT AVAILABLE IN ADMINISTRATIVE RECORDS (E.G., IPEDS, FAFSA, ETC.)	Number	Number	Number	Number
	O	O	O	O



Provide the number of full-time equivalent (FTE) positions as of the listed reporting dates by IPEDS categories. (The number of FTE positions includes all staff regardless of whether the position is funded by Federal, State, local, or other funds—including instructional and non-instructional staff and contractors—and equals the sum of the number of full-time positions plus the full-time equivalent of the number of part-time positions).

#### Instructional Staff

An occupational category that is comprised of staff who are either: 1) Primarily Instruction or 2) Instruction combined with research and/or public service. The intent of the Instructional Staff category is to include all individuals whose primary occupation includes instruction at the institution.

Full-time equivalent (FTE) positions as of November 1, 2023

289

Non-Instructional Staff

Full-time equivalent (FTE) positions as of November 1, 2023

343

# **Accreditor Approval**

- Did your institution receive approval from your primary accreditor to offer distance education after the start of the national emergency?
- a) Did your institution receive temporary approval from your primary accreditor to offer distance education?



b) Did your institution receive permanent approval from your primary accreditor to offer distance education?



c) Provide the name of your institution's primary accreditor that provided temporary and/or permanent approval

Southern Association of Colleges and Schools Commission on Colleges

d) Are you accredited by an agency that does not have distance education within its scope of recognition and therefore relied on COVID-19 flexibilities to offer distance education?



### **Site Resources**

- About the Data
- Grantee Help
- ♣ Data Download
- API Documentation
- Glossary
- **ESF** Contacts
- About the Data
   Grantee Help
   ▲ Data Download
   API Documentation
   Glossary
   ESF Contacts



www.covid-relief-data.ed.gov
An official website of the Department of Education

#### **Website Policies**

Looking for U.S. government information and services? **Visit USA.gov** Looking for U.S. government information and services?**Visit USA.gov** 

U.S. Department of Education



